CISC 3115 TY2 Programming Environment

Hui Chen

Department of Computer & Information Science

CUNY Brooklyn College

Outline

- Get around in Operating Systems
 - Unix-like: Unix, Linux, OS X
 - Windows
- Terminal and command line
- JRE and JDK
- Authoring Java programs
- Compiling and running Java programs

Question?

- Do you have a computer that you can use for the class?
- It is necessary to have a computer for this class.
 What if you don't?

Operating Systems

- Do you know the answers to the questions:
 - Where are my files?
 - What is a folder or directory?
 - How do I install a program?
 - How do I open a terminal window?
 - How do I copy/delete/rename a file, or a folder/directory, or a bound of files?
- To learn programming, it is necessary to be proficient in using your computer

Terminal and Command Line

• Use a Command Line

Command Prompt						00			1. bash	
C:\>dir Volume in drive C is Windows8_OS Volume Serial Number is 7C26-70D4					^	archive.tar archive.tar.gz audio.ogg backup.bak common dev-null	rectory dennis\$ 1 dev-sdal directory directory+t directory+t-o+w directory/77 rectory dennis\$	<pre>document.pdf executable-file fifo file-ex file1.ogg file2</pre>	file2.bak file3 file3.hardlink image.png link logfile.log	nonexist setgid-g+s setuid-u+s ttt.JPG video.mkv
Directory	of C:\									
06/25/2018	07:06 F	PM <dir></dir>	AMD							
07/30/2018	12:33 F	M <dir></dir>	Applicat	ions						
02/28/2016	02:27 A	M <dir></dir>	Brother							
11/26/2016	06:40 F	M <dir></dir>	DRIVERS							
03/03/2017	04:24 F	РМ	91 HaxLogs.	txt						
03/03/2016	10:18 F	M <dir></dir>	Intel							
04/11/2018	07:38 F	M <dir></dir>	PerfLogs	\$						
08/21/2018	11:54 A	M <dir></dir>	Program	Files						
08/21/2018	01:11 F	M <dir></dir>	Program		~					

Common Tasks on Command Line

Windows

- Display working directory: cd
- Display content of a directory: dir
- Change directory: cd directory_to_go
- Make directory: mkdir dir_to_make
- Move files: move this_file to_dir
- Delete file: del file_to_delete
- Delete directory: rmdir dir_to_delete

Unix-like

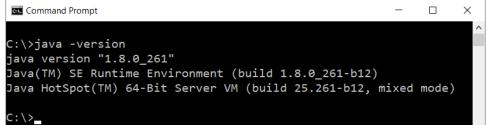
- Display working directory: pwd
- Display content of a directory: ls
- Change directory: cd directory_to_go
- Make directory: mkdir dir_to_make
- Move files: move this_file to_dir
- Delete file: rm file_to_delete
- Delete directory: rmdir dir_to_delete

JRE and JDK

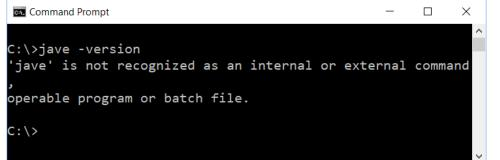
- JRE: Java Runtime Environment
 - Required to run a Java program
- JDK: Java Development Kit
 - Required to author a Java program
 - Compile and run Java programs
- Have you had JDK installed/set up in your system?

Verify JRE is Present

- On Command Line
 - java -version



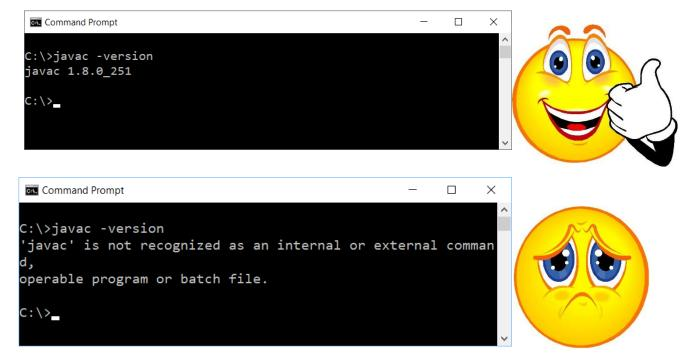






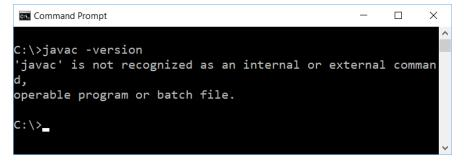
Verify JDK is Present

- On Command Line
 - javac -version



Trouble with JDK?

• "I have installed JDK, but still I got this!"





- You need to set up the search path for JDK's executables (such as, javac)
 - System specific.

Exercise

- Let's form groups and complete the following tasks
 - Open a terminal
 - Show working directory
 - Display content in the working directory
 - Switch to a different directory
 - Create a directory
 - Delete the directory
 - Verify if JRE is present
 - Verify if JDK is present

Required Class Journal

- You must maintain a working journal, and submit it to the instructor later. Below is how you do it.
- 1. Create a folder (i.e., directory) called "journal" somewhere on your computer
- 2. In the "journal" directory, create a subfolder (i.e., subdirectory) named after the class day, e.g., for today, create the "C0827" folder.
- 3. Go to the directory ("cd C0827")
- 4. Create a batch file (on Windows systems)/shell script (on UNIX systems)
 - Windows

echo java -version > checkjava.cmd

echo javac -version > checkjavac.cmd

• UNIX

echo "java -version" > checkjava.sh

echo "javac -version" > checkjavac.sh

Questions?

- Do you have any questions?
- Is there any tasks you wish to do, but not introduced in the class?