## CISC 3115 TY2 Relationships of Classes: Part I

Hui Chen

Department of Computer & Information Science
CUNY Brooklyn College

#### **Notice**

- The slides are always subject to change.
- The slides posted before the lecture are for preview only, and they are a draft and their content can change significantly.

#### Outline


- Discussed
  - Concepts of two programming paradigms
    - Procedural and Object-Oriented
  - Design classes for problem solving
    - Think in terms of class
- Discover relationship of classes
  - Association
  - Aggregation
  - Composition (to be revisited in Chapter 13)
  - Inheritance (to be discussed in Chapter 11)

### Relationship of Classes

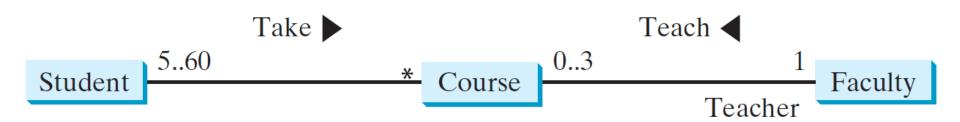
- To analyze the problem and design classes, we need to explore the relationships among classes (and objects of the classes).
  - Association
  - Aggregation
  - Composition (to be revisited in Chapter 13)
  - Inheritance (to be discussed in Chapter 11)

#### Association

- A general binary relationship that describes an activity between two classes
- UML diagram
  - Consider 3 classes, Student, Course, and Faculty



#### Association: UML notation



- Role
  - Take, Teach; arrow indicates "subject" & "object" in English
- Multiplicity
  - A course has 5 ~ 60 students (5..60)
  - A student takes any number of courses (\*)
  - A faculty teaches 0 ~ 3 courses (0..3)
  - A course has 1 faculty (1)

## Class Representation: Association

Using data fields and methods

```
Take 
                                                                            Teach <
                5..60
 Student
                                                                                                    Faculty
                                                   Course
                                                                                    Teacher
public class Student {
                                 public class Course {
                                                                      public class Faculty {
private Course[] courseList;
                                  private Student[] studentList;
                                                                       private Course[] courseList;
public void addCourse(Course c) {
                                  private Faculty faculty;
                                                                       public void addCourse(Course c) {
                                  public void addStudent(Student s) {
```

public void setFaculty(Faculty f) {

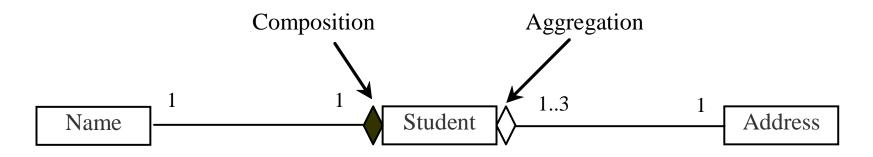
### Aggregation

- A special form of association that represents an ownership relationship between two objects
  - It models a has-a relationship
  - Owner object/class: aggregating object/class
  - Subject object/class: aggregated object/class
- UML diagram
  - Consider 2 classes, Student and Address



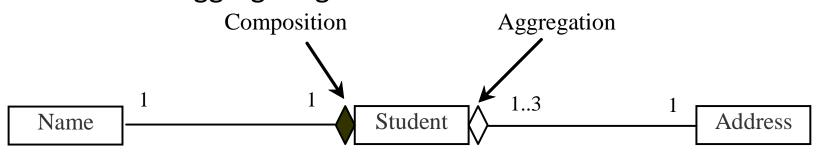
### Composition

- A special case of the aggregation relationship where the existence of the aggregated object is dependent on the aggregating object (i.e., aggregated object does not exist by itself)
- UML diagram
  - Consider 3 classes, Name, Student, and Address



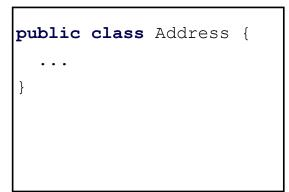
# Class Representation: Aggregation and Composition

 An aggregation relationship is usually represented as a data field in the aggregating class.



```
public class Name {
   ...
}
```

```
public class Student {
  private Name name;
  private Address address;
  ...
}
```



### Aggregation or Composition

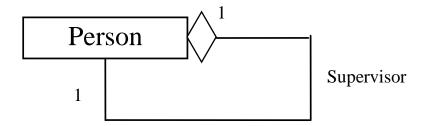
 Aggregation and composition relationships are represented using classes in similar ways, many texts do not differentiate them and call both compositions.

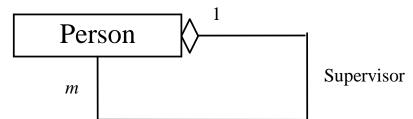
#### **Aggregation Between Same Class**

- Aggregation may exist between objects of the same class.
- Example
  - A person may have a supervisor who is also a person.

# Self-Aggregation: UML Diagram and Class Representation

UML diagram





Class representation

```
public class Person {
  // The type for the data is the class itself
  private Person supervisor;
  ...
}
```

```
public class Person {
   // The type for the data is the class itself
   private Person[] supervisors;
   ...
}
```

### Example: The Course Class

#### Course

```
-courseName: String
-students: String[]
-numberOfStudents: int

+Course(courseName: String)
+getCourseName(): String
+addStudent(student: String): void
+dropStudent(student: String): void
+getStudents(): String[]
+getNumberOfStudents(): int
```

The name of the course.

An array to store the students for the course.

The number of students (default: 0).

Creates a course with the specified name.

Returns the course name.

Adds a new student to the course.

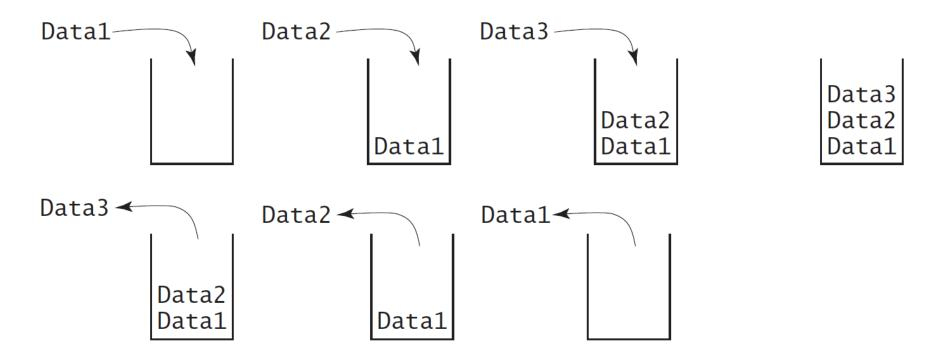
Drops a student from the course.

Returns the students in the course.

Returns the number of students in the course.

# Example: Designing The StackOfInteger Class

 A stack is a data structure that holds data in a lastin, first-out fashion



#### Example: The StackOfInteger Class

#### StackOfIntegers

-elements: int[]

-size: int

+StackOfIntegers()

+StackOfIntegers(capacity: int)

+empty(): boolean

+peek(): int

+push(value: int): int

+pop(): int

+getSize(): int

An array to store integers in the stack.

The number of integers in the stack.

Constructs an empty stack with a default capacity of 16.

Constructs an empty stack with a specified capacity.

Returns true if the stack is empty.

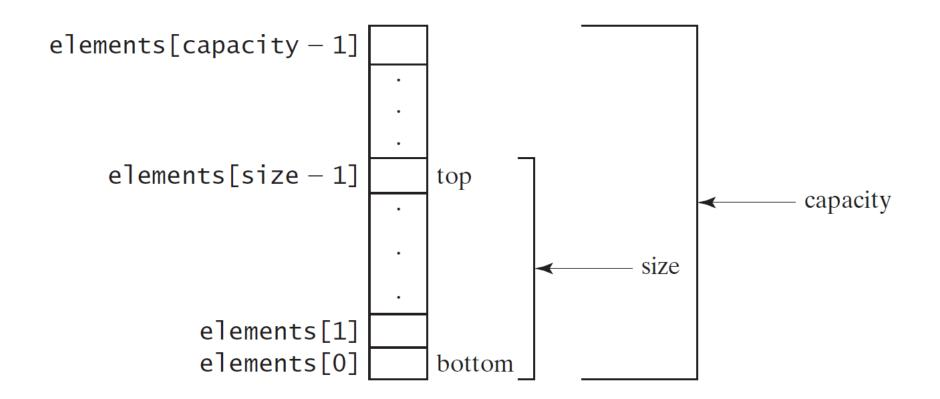
Returns the integer at the top of the stack without removing it from the stack.

Stores an integer into the top of the stack.

Removes the integer at the top of the stack and returns it.

Returns the number of elements in the stack.

# Example: Implementing the StackOfInteger Class



#### Questions?

- Relationship among classes
  - Association
  - Aggregation
  - Composition (to be revisited in Chapter 13)
  - Inheritance (to be discussed in Chapter 11)
  - How to represent the relationship using classes/objects?