CISC 3115 TY2 Abstract Class and Method

Hui Chen

Department of Computer & Information Science
CUNY Brooklyn College

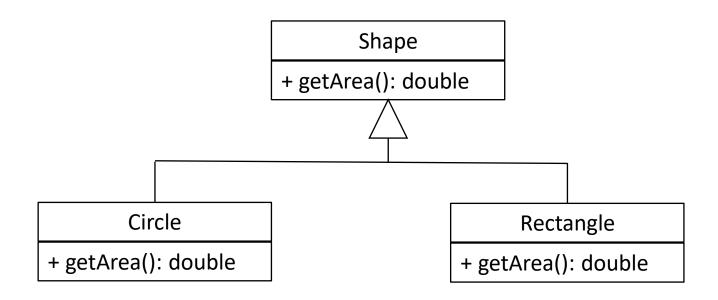
Outline

- Recap
 - Inheritance and polymorphism
- Abstract method and class

Recap: Inheritance and Polymorphism

 Problem: leveraging on polymorphism, write generic method to compute total areas of a list of geometric shapes.

The Shape Class Hierarchy



Recap: Inheritance and Polymorphism

- Problem: leveraging on polymorphism, write generic method to compute total areas of a list of geometric shapes.
- Solution

```
public double sumAreasOfShapes(ArrayList<Shape> shapeList) {
   double sum = 0.;
   for(Shape shape: shapeList) {
      sum += shape.getArea();
   }
   return sum;
}
```

The Dilemma

- Problem: leveraging on polymorphism, write generic method to compute total areas of a list of geometric shapes.
- Dilemma: but can we compute a shape's area without knowing the specification of the shape (e.g., type of shape, parameters of the shape)?

The Shape Class

Do you like the getArea() method here?

```
public class Shape {
    public double getArea() {
        throw new <u>UnsupportedOperationException(</u> "Expect a concrete shape to compute the area");
    }
}
```

Remarks

- We know semantically that we can compute the area of a shape, and so we design the Shape class to have a behavior to compute its area
- However, we don't know the algorithm to compute the area without knowing the actual shape
- The "dummy" method in the above is not only semantically undesired, but also can easily cause runtime errors.

Abstract Method

 An abstract method has no implementation public <u>abstract</u> double getArea();

Abstract Method: No Implementation

 Let's declare an abstract method. How about these code snippets?

```
abstract double getArea();

double getArea();

abstract double getArea() {
}

abstract double getArea() {}

double getArea() {}
```

Abstract Method: No Implementation

 Let's declare an abstract method. How about these code snippets?

```
abstract double getArea();
double getArea();
abstract double getArea() {
abstract double getArea() {}
double getArea() {}
```

Abstract Class

- In Java, any class that has an abstract method must be declared "abstract"
- Example

```
abstract class Shape {
  public abstract double area();
}
```

- Abstract class: a class that is declared abstract
- Abstract classes cannot be instantiated, but they can be subclassed.

Class with Abstract Method

Abstract method: a method that is declared without an implementation

```
abstract void makeNoise();
```

- A class that has an abstract method <u>must</u> be declared abstract
 - How about these two code snippets?

```
class Animal {
  abstract void makeNoise();
}
```

```
abstract class Animal {
  abstract void makeNoise();
}
```

Class with Abstract Method

 A class that has an abstract method must be declared abstract

```
class Animal {
  abstract void makeNoise();
}
```

```
abstract class Animal {
  abstract void makeNoise();
}
```

Abstract Class: Subclass & Instantiation

 Abstract classes cannot be instantiated, but they can be subclassed.

```
abstract class Shape {
 public abstract double area();
}
```

How about these code snippets?

```
Shape s = new Shape();
```

```
class Circle extends Shape {...}
Shape s = new Circle();
```

Abstract Class: Subclass & Instantiation

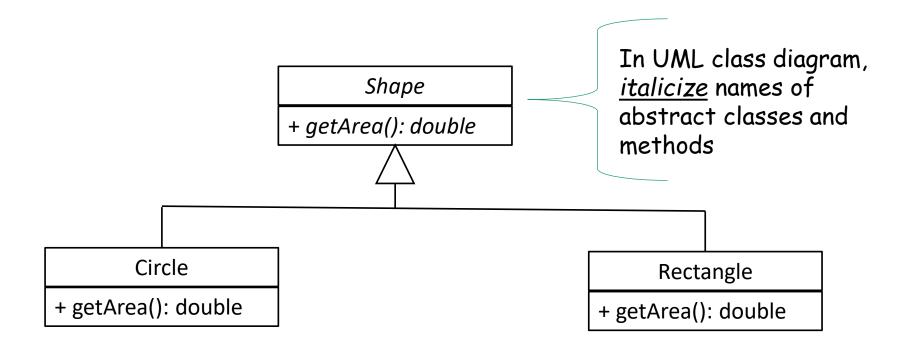
 Abstract classes cannot be instantiated, but they can be subclassed.

```
abstract class Shape {
 public <u>abstract</u> double area();
}
```

How about these code snippets?

```
Shape s = new Shape(); class Circle extends Shape {...}
Shape s = new Circle();
```

The Shape Class Hierarchy: Abstract Shape



Subclass an Abstract Class

Concrete subclass

 A subclass may provide implementations for all of the abstract methods in its parent class.

Abstract subclass

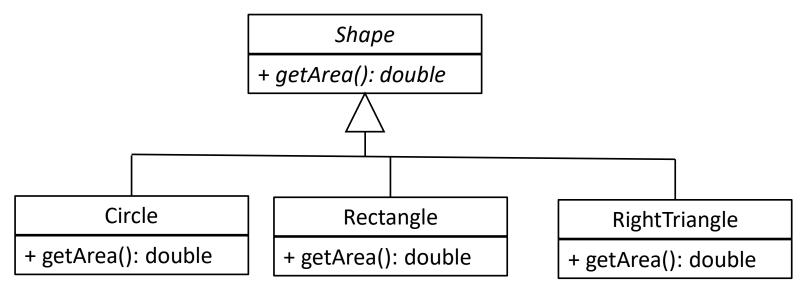
- The subclass must also be declared abstract if it does not provide implementation of all of the abstract methods in its parent class.
- The subclass may also declare abstract method itself

Concrete Subclass

- A subclass provides implementations of <u>all</u> of the abstract methods declared in its superclass.
- An abstract method thus can have many implementations.

The Shape Class Hierarchy: Concrete Subclasses

 Abstract class Shape's getArea method has many implementations in the abstract class's subclasses



Concrete Subclass

Example:

```
public class RightTriangle extends Shape {
 private double base;
 private double height;
 public double getArea() {
  return 0.5 * base * height;
```

Abstract Subclass

- The subclass must also be declared abstract if it does not provide implementation of all of the abstract methods in its superclass.
- The subclass may also declare abstract method itself.

Abstract Subclass: Extending Type Hierarchy

 Motivation: add types to type hierarchy to Shape differentiate objects of + getArea(): double different types Rectangle Triangle Circle getArea(): double + getArea(): double RightTriangle EquilateralTriangle + getArea(): double + getArea(): double

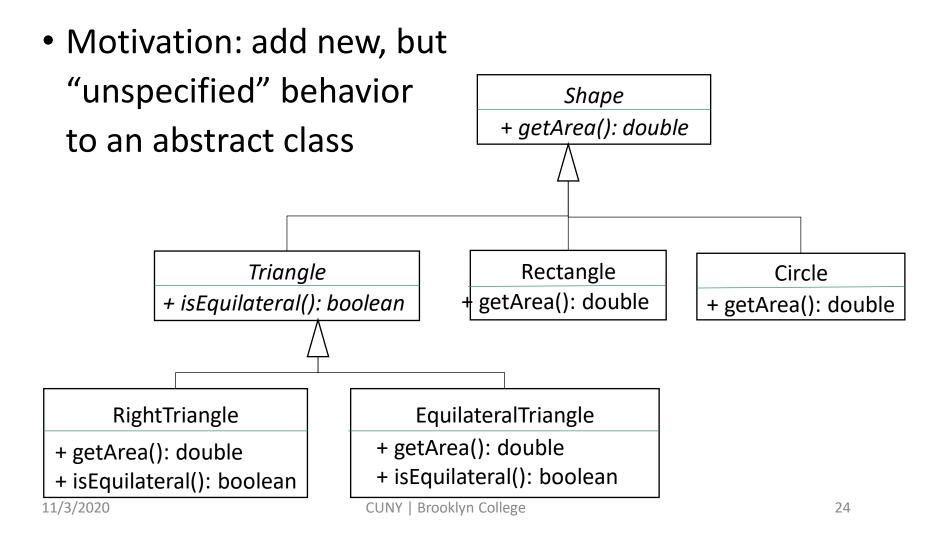
Abstract Subclass: Extending Type Hierarchy

Example:

```
public abstract class Triangle extends Shape {
    public Triangle(String name) {
        super(name);
    }
    public int getNumberOfSides() {
        return 3;
    }
}
```

- · Remark:
 - An abstract class must be declared abstract.
 - An abstract class can have concrete methods.

Abstract Subclass: Add New Abstract Behavior



Abstract Subclass: Add New Behavior

• Example:

```
public abstract class Triangle extends Shape {
    public Triangle(String name) {
             super(name);
    public int getNumberOfSides() {
             return 3;
    public abstract boolean isEquilateral();
```

Questions?

- Abstract class
- Abstract method
- Extending abstract class
 - Concrete subclass
 - Abstract subclass
- Example programs

(Optional) Exercise 1 of 3

- In this exercise and the exercise that follows, you are to compare the Shape class hierarchies <u>with</u> and <u>without</u> making Shape class abstract. In this exercise, you <u>do not</u> make Shape class abstract.
 - Create a directory in your journal, and on this directory, crate a
 <u>ConcreteShape</u> subdirectory
 - Create the following classes in the ConcreteShape directory
 - Shape, Triangle, Rectangle, Circle, RightTriangle, EquilateralTriangle, and ShapeClient classes
 - These classes are of the same class hierarchy as shown in the lecture, however, none of them are abstract class. The getArea() method is a "dummy" method as shown in the lecture.
 - In the ShapeClient class, generate a few shapes of different types, write method of totalArea(Shape[] shapes), and invoke it compute the sum of the areas of the shapes
 - Submit your work as a journal entry

Exercise 2 of 3

- In this exercise and the exercise that follows, you are to compare the Shape class hierarchies <u>with</u> and <u>without</u> making Shape class abstract. In this exercise, you **do** make Shape class abstract.
 - Create a directory (or use the directory you created in exercise 1) in your journal, and on this directory, create a **AbstractShape** subdirectory
 - Create the following classes in the **AbstractShape** directory
 - Shape, Triangle, Rectangle, Circle, RightTriangle, EquilateralTriangle, and ShapeClient classes
 - These classes are of the same class hierarchy as shown in the lecture. Some of these classes are abstract and the others aren't. The Shape's getArea() method is an abstract method as shown in the lecture.
 - In the ShapeClient class, generate a few shapes of different types, write method of totalArea(Shape[] shapes), and invoke it compute the sum of the areas of the shapes
 - Write a comment at the top of the Shape client class to explain the benefit of having the Shape class abstract, e.g., what kind of errors this helps prevent?
 - Submit your work as a journal entry

(Optional) Exercise 3 of 3

- In this exercise, you are to realize the UML class diagram in <u>next</u> slide.
 - Create a directory in your journal, create all the classes from scratch in the UML class diagram shown in the next slide.
 - Note that Animal and Feline are abstract classes
 - Note that makeNoise and pounce are abstract methods. To implement the
 methods in concrete subclasses, simply print out an appropriate message, such
 as, "Cat purrs", "Panther roars", "Dove coos", "Whale clicks", "Cat pounces",
 "Panther pounces", etc.
 - Write a client class, called the AnimalClient class. In the client, write three methods
 - Two generic methods, one of which takes an ArrayList of Animals and invokes each Animal's makeNoise method, and the other of which takes an ArrayList of Felines and invokes each Feline's pounce method
 - A main method that demonstrates the use of the two generic methods.
 - Submit your work as a journal entry

Exercise 3: The Animal Class Hierarchy

